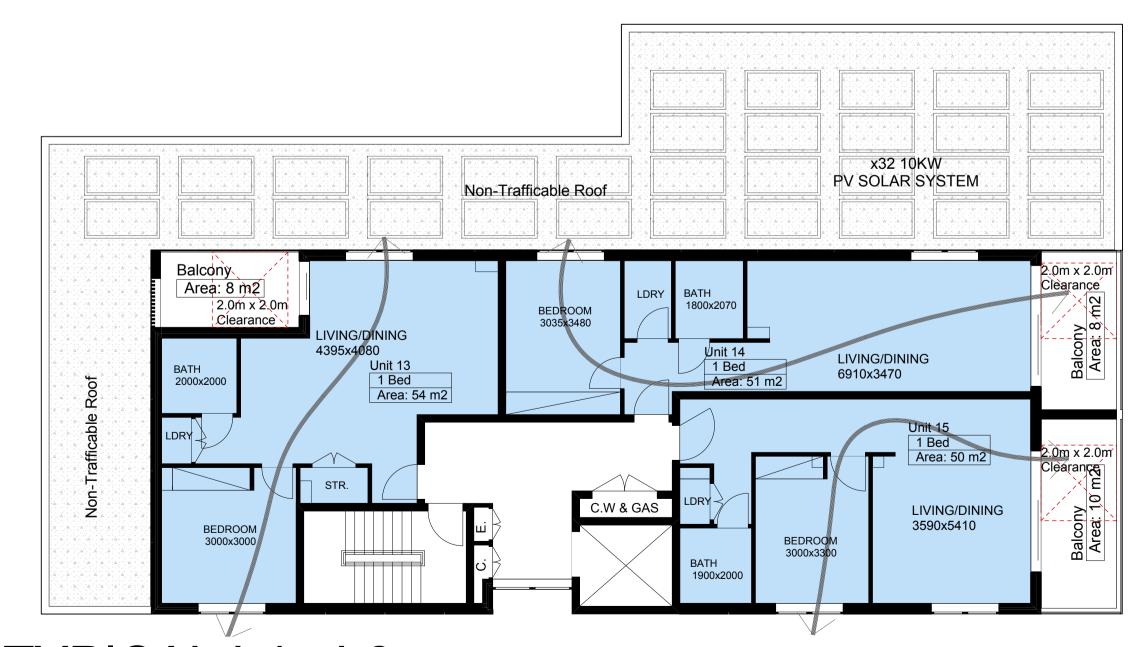
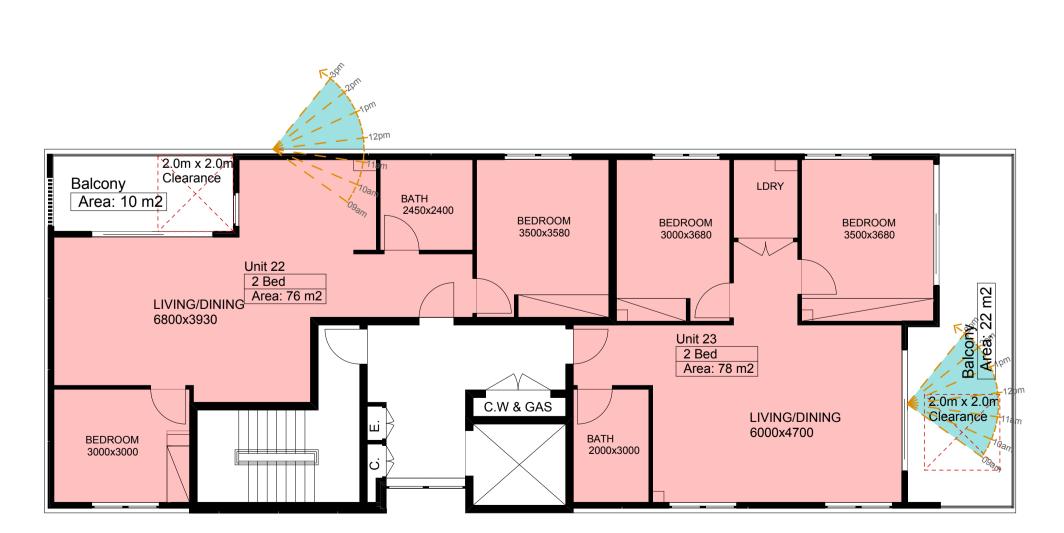


x3 Units x 3 Levels
Total 9 Unit



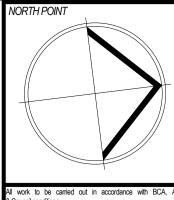
TYPICAL L4 - L6 x3 Units x 3 Levels Total 9 Unit



TYPICAL L7
x2 Units x 1 Level
Total 2 Unit

SOLAR ACCESS REQUIRED - 70% SOLAR ACCESS PROVIDED - 100%

designed + drawn:
M.Trinh & P.Revollar
Issue/Stage:
DA - ISSUE A
paper/scale:
A2/1:100
date:
10/12/2020
job #:
28705 | dwg #:



All work to be carried out in accordance with BCA, AS & Council conditions.

Copyright: The concepts & information contained in these drawings are the copyright of Idraft Group Pty Ltd. Use or duplication in part or in full without written permission of Idraft Group Pty Ltd constitutes an infingement of copyright. Do not scale of architectural drawings. These notes must be read in conjunction with colours selection for additional details on appliances, PC items & shower sizes shown on plan are inside hob dimensions shower screens to be fiftee on inside of hob bulkheads may be required to accommodate drainage lines & steel beams position to be determined on site. Use figured dimensions ONLY do not scale. Finished ground levels shown on plans are subject to site conditions, all calculated dimensions are subject to site conditions, all calculated dimensions are subject to the turnet position front garden tap or meter.

Energy Smart Design: AAA rated water conservation devices include rainwater tanks shower heads, water tap flow regulators, dual flush bliets & cisterns & compliant hot water systems with miniumum green house score of 3.5 stars are to be used in this development. All occupants are encouraged to use AAA rated dish washing machines with front loading.

NOTES



construction of a eight

development containing
23 units under
ARHSEPP

→ Hume Community

Solar Diargrams